
SES

STAINLESS SINGLE-JET METER





APPLICATIONS

Low flow monitoring

Chemical batching

Proportional chemical injection

Fertilizer injection

Features

- Accurate at low flows
- Simple and durable
- Rugged body
- High tolerance for problem fluids

The **SES** single-jet meter provides accurate, wide range flow metering in an extremely rugged stainless steel package. Single-jet simplicity combined with high quality jewel bearings results in long life and relatively high tolerance for problem fluids. Typical applications are chemical batching, proportional chemical injection, fertilizer injection, proportioning of spray chemicals, and general flow rate monitoring.

The sensor is easily replaced from outside the meter, and is compatible with most of the Seametrics indicators and transmitters, as well as most controls and PLC's that accept DC inputs. The standard rotor is PVDF (Kynar®) and the shaft is a special nickel-bonded tungsten carbide. The optional ceramic shaft increases resistance to some concentrated chemicals. The standard O-ring is Teflon®-coated Viton®.


Contact Your Supplier



253.872.0284 seametrics.com



Features



<u>Internal</u>

- Jewel Bearings—Ruby Ring and Ball
- Kynar®/Tungsten Carbide Rotor Assembly (Kynar®/Ceramic or Kynar®/Silicon Carbide optional)
- Teflon®-coated Viton® O-ring (Viton® or EPDM optional)



Field Replacement of Sensor



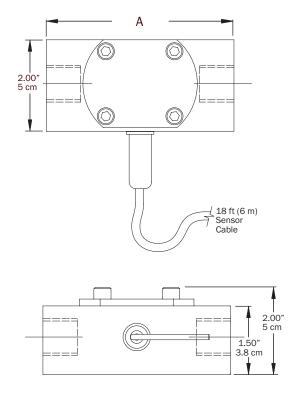
Specifications*

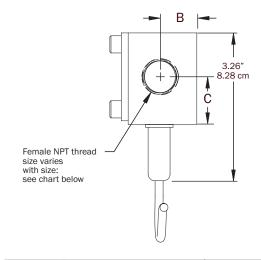
Connection Ports		1/2", 3/4", 1" —Female NPT thread	
Sensor Cable		18 ft (6 m) standard—maximum cable run 2000 ft (607 m)	
Materials Body Rotor		316 stainless steel	
		PVDF (Kynar*)—2 magnet (6 magnet high resolution optional)	
Shaft		Nickel-bonded tungsten carbide (ceramic or silicon carbide optional)	
O-Ring		Teflon®-coated Viton® (Viton® or EDPM optional)	
Bearings		Ruby ring and ball	
	Cover	316 stainless steel	
Maximum Temperature		200° F (93° C)	
Maximum Pressure		500 psi (35 bar)	
Accuracy		±1% of full scale	
Power Standard		6–36 Vdc, < 2 mA	
	Micropower	3.1–16 Vdc, 60 μA @ 3.6 Vdc (for FT450 and DL76 only)	
Outputs		Current sinking pulse, 6–24 Vdc	

^{*} Specifications subject to change. Please consult our website for current data (seametrics.com)

Kynar is a registered trademark of Arkema, Inc., Teflon and Viton are registered trademarks for DuPont Corporation

Dimensions





Model	NPT Thread Size	A	В	С
-050	1/2 inch	4.10	0.82	1.04
-075	3/4 inch	4.10	0.82	1.04
-100	1 inch	5.00	0.75	1.00



How to Order

Model	Size	Options		
SES -050 = 1/2" (0.1–10 gpm)		-01 = Ceramic shaft		
	-075 = 3/4" (0.2–15 gpm)	-04 = Micropower pickup (Required for use with FT450)		
	-100 = 1" (0.5–25 gpm)	-06 = Standard power, LMI 4-pin connector		
		-07 = Standard power, Seametrics control connector		
		-13 = High resolution rotor		
		-60 = Viton® o-ring		
		-68 = Silicon carbide shaft		
		-69 = EPDM o-ring		
		-70 = SAE threads		
		-106 = Roytronic® Series A Pump 5-pin connector		

Accessories

FT430W = Rate and Total Indicator, DC powered FT520 = Batch Flow Processor

FT440W = Rate and Total Indicator, loop powered PC3 = Plug-in Power Converter, 100–115 Vac, 24 Vdc

FT450W = Rate and Total Indicator, battery powered PC12 = DIN or Wall Mount Power Converter, 100–115 Vac, 24 Vdc

Roytronic is a registered trademark of Milton Roy Company, Viton is a registered trademark of DuPont Corporation

User is responsible for reviewing end use application with their supplier for product suitability.

Flow Range

	Model #	K-Factor* (pulses/gal)	Gal/Min	Liter/Min
ı	-050	535	0.1–10	0.38–38
ſ	-075	390	0.2–15	0.75–57
ı	-100	220	0.5–25	1.9–95

*Nominal K-factors (based on averages) for standard 2-magnet rotor. High resolution (6-magnet) K-factors are approximately tripled.

Pressure Drop Curves

